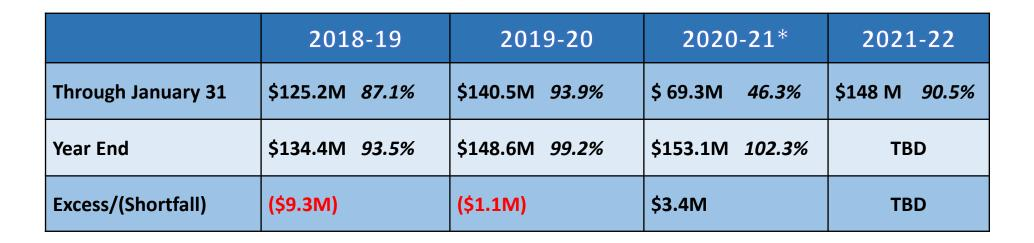


Budget Update Fiscal Year 2022-2023

Finance Committee Meeting February 10, 2022

Where Learning Leads the Way!

Current Year Tax Revenues



*2020-21 Tax deadline extended to March 31

90.5% \$148 M of \$163.5M

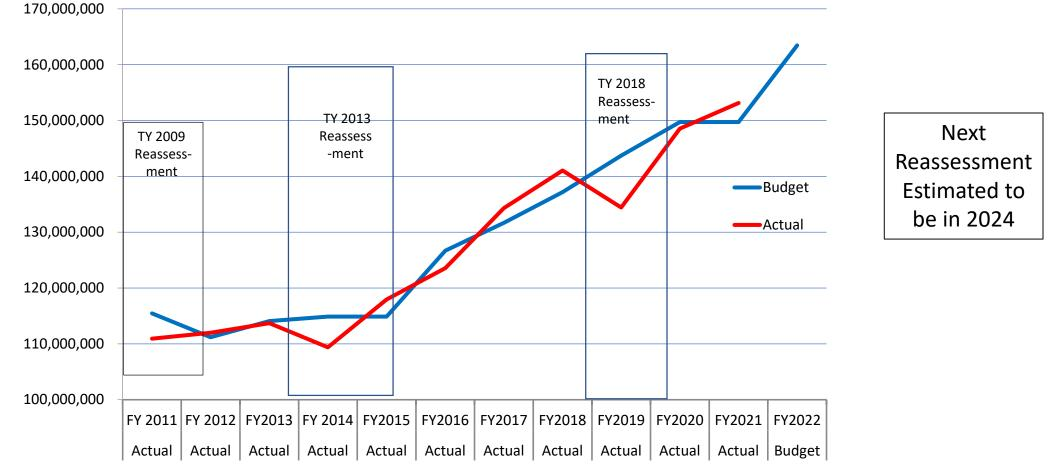
Tax Bill Penalties Waived



- County waives penalties for Legal Residence applicants
 - "If a customer has not already paid, they may wait to pay until their application has been processed. Once completed, they will be notified of the outcome and given 30 days to pay the balance due without penalty."
 - *"If a customer has already paid, the processing of their application will be given priority to ensure their funds are refunded as quickly as possible."*
- Administration has requested data from the Assessor's Office
- Impact on BCSD Revenues is uncertain



Local Tax Revenue Budget to Actual



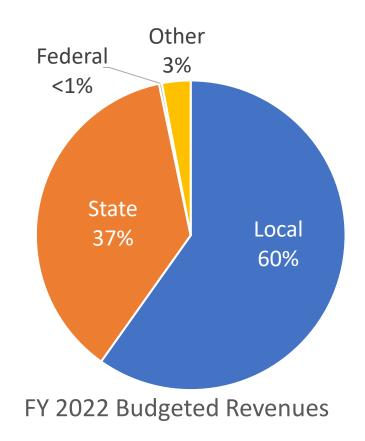
2/10/2022



Revenues 2022-2023

General Fund Revenue Sources

- Local
 - Tax revenue
- State
 - EFA
 - Tier III Property Tax Relief
- Federal
 - E-rate funds
- Other
 - Transfers from other state revenue



2/10/2022

Mill Rate Cap

- Current Operating Millage
- Act 388 Caps at Inflation + Growth
- Consumer Price Index per SCRFA
- Growth based on US Census data*
- Estimated Inflation plus Growth

121.6 mills

4.7% (1.23% last year)
<u>Available in March</u>
4.7% + ?

*Per SC Dept of Revenue & Fiscal Affairs: Official census data expected to be released by the end of March 2022

2/10/2022



Available Millage



Two Components: Inflation and Census

	Тах	Prior Yr	CPI +	CY Allow	Banked	Max	Millage	Banked Millage
Budget Yr	Year	Millage	Pop Growth	Mill Incr	Millage	Millage	Used	Rolled Forward
2018-19	2018	113.5	3.95%	4.4	1.490	110.6	0	6.0
2019-20	2019	104.6	3.63%	3.8	6.0	114.4	9.40	0.4
2020-21	2020	114.0	3.53%	4.0	0.400	118.4	0.0	4.4
2021-22	2021	114.0	2.81%	3.2	4.4	121.6	0.0	0.0
2022-23	2022	121.6	4.70%	5.7	0	5.7		

• One missing component, Population Growth, has not yet been received.

• Based on inflation information to date, BCSD could be eligible for a 5.7 mill increase in School Ops.

2/10/2022

State Revenues



- State Revenues Using Current Funding Model
 - EFA
 - Raise \$30 to \$2,516 to \$2,546
 - Beaufort receives 25% state funding from EFA- \$641
 - \$17.9 million for FY2021-22
 - Increase of \$735,008
 - Sales Tax Reimb on Owner-Occupied (Tier III-Local Property Tax Relief)
 - \$49.2M (Increase of \$1,714,951)

State Budget Priorities



State Superintendent	Governor
2% Teacher Salary Increase	\$2,000 Teacher Salary Increase
\$30 Increase to Base Student Cost (from \$2,516 to \$2,546)	New Education Funding Formula
5% Bus Driver Increase	

Next Steps

- 1. Seek input from Board and community on budget priorities
- 2. Monitor local tax revenues
- 3. Project current and future revenues
- 4. Monitor legislative updates
- 5. Continue budget preparation based on priorities

2022-2023 Budget Schedule



Board Workshop March 25, 2022

Public Input March-April 2022

Board Meeting April 5, 2022

Board Meeting April 19, 2022

Budget Discussion

Superintendent's Preliminary Budget

Budget Update

Ongoing

Board MeetingMay 3, 2022Certify Budget

County Council Readings (three of the dates listed)*

May 9, 2022 May 23 , 2022 June 13, 2022 June 27, 2022

*First Reading is by "Title Only" – No dollar amounts are required. **2/10/2022** Beaufort County School District ©